

Live Well San Diego in Action: Creating a Healthy, Safe and Thriving Tomorrow...

ALTARUM VALUE HUB WEBEX PRESENTATION FEBRUARY 22, 2018

Agency Director
Health and Human Services Agency
County of San Diego, CA

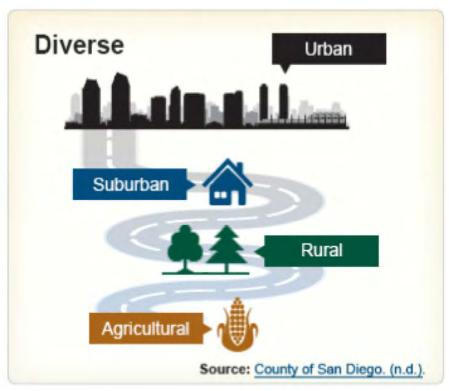




SAN DIEGO COUNTY



San Diego County is:







COUNTY OF SAN DIEGO HEALTH & HUMAN SERVICES AGENCY



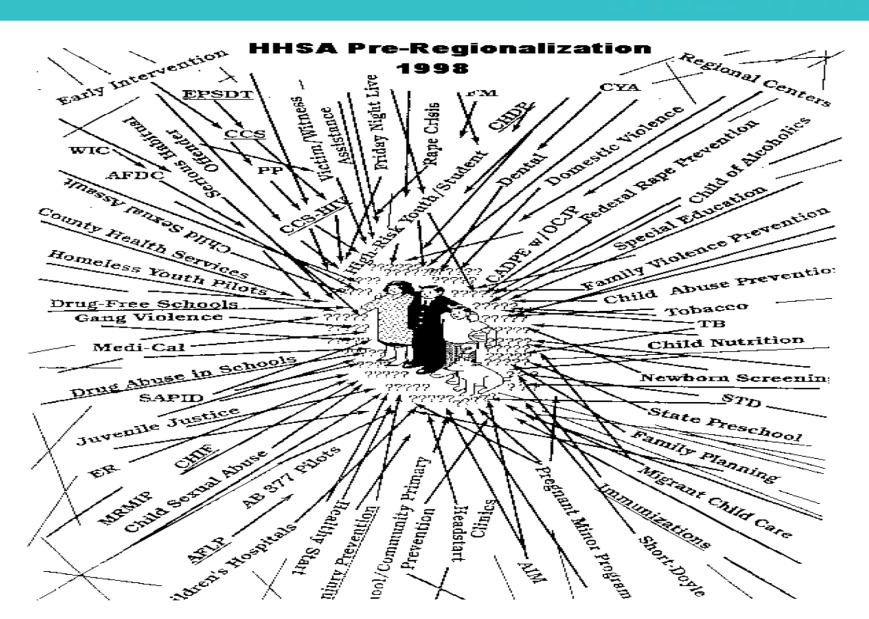
- Mission is to make people's lives healthier, safer and self-sufficient by delivering essential services
- Values are integrity, stewardship and commitment
- Provide vital health and social services to San Diego County's 3.3 million residents, and 1.1 million customers.
- Hub and spokes for safety net and large scale population improvements
- From institution-based initiatives to communitywide social movement



San Diegans helping San Diegans Live Well

SAN DIEGO HEALTH & HUMAN SERVICES 1998



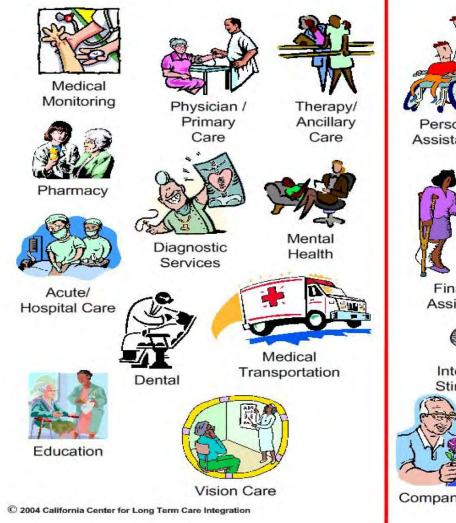


SAN DIEGO HEALTH & HUMAN SERVICES 2008





Supportive Services





UNIQUE HEALTH CARE SYSTEM



Integrated Health & Human Services Network

5 Integrated Hospital Delivery Systems



- 18 Civilian
- 3 Military



Over 150 clinic sites































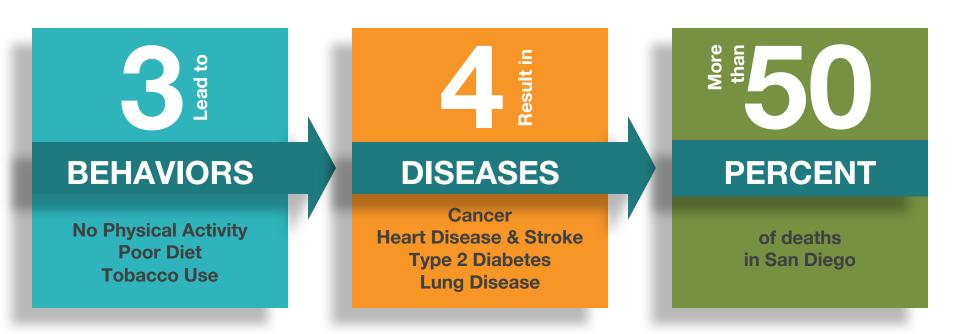




WE KNOW...



THAT THREE NUMBERS AFFECT US ALL:



1 World Health Organization (WHO). "The Global Strategy on Diet, Physical Activity and Health." http://www.who.int/dietphysicalactivity/media/en/gsfs_general.pdf (Accessed September 22, 2011). 2 3Four50, www.3four50.com (Accessed September 22, 2011).

OUR VISION



A plan to advance the health and overall well-being of the entire San Diego region:



Building
Better
Health
Living
Safely
Thriving

ACTION FRAMEWORK





VISION

of a Region that is

Building Better Health

Living Safely

Thriving

4 STRATEGIC APPROACHES

Building a
Better Service
Delivery
System

Supporting Positive Choices Pursuing Policy & Environmental Changes Improving the Culture Within









5 AREAS OF INFLUENCE







LIVING





TOP 10 LIVE WELL SAN DIEGO INDICATORS

Life Expectancy

Quality of Life

Education

Unemployment Rate

Income

Security
Physical
Environment

Built Environment

Vulnerable Populations
Community

Involvement

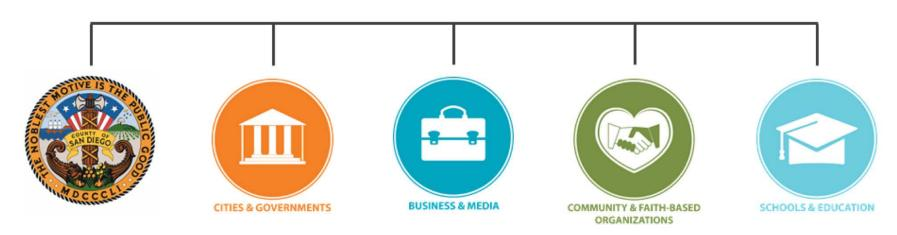
that measure the impact of collective actions by partners and the County to achieve the vision of a region that is Building Better Health, Living Safely and Thriving.

2017 SAN DIEGO HEALTH & HUMAN SERVICES STRATEGIC ALIGNMENT



Each partner uses their unique skills to do their part: differentiated but coordinated activities





ALIGNING STRATEGIES ACROSS ALL SECTORS

COMMUNITY IMPACT



Actions We Take Collectively Across Sectors

County & City Governments

Business

Community & Faith-Based Organizations

Schools

Healthcare & Technology Providers

Law Enforcement & Courts

Active Military/Veterans

Other Governmental Jurisdictions



Results
We Seek
for
Community
Impact

FOUR STRATEGIC APPROACHES



4 STRATEGIC APPROACHES

Building a
Better Service
Delivery
System

Supporting Positive Choices

Pursuing
Policy &
Environmental
Changes

Improving the Culture Within









SAN DIEGO COUNTY'S JOURNEY TO THE GENERATIVE MODEL IN LIVING WELL

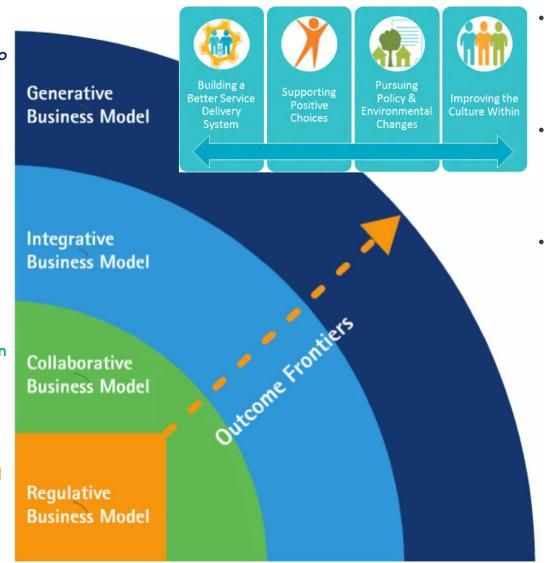


Today
Live Well San Diego
Becomes County
Vision;
316+ Community
Partners and
growing

2010-2014 Live Well San Diego Initiative Implemented

1998 Health and Human Services Agency was formed

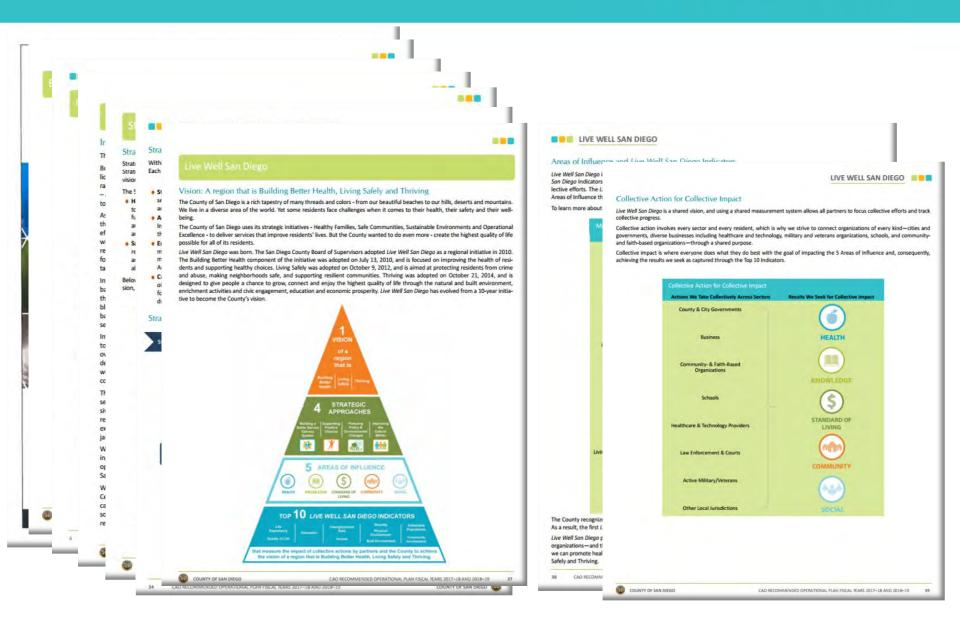
1996
County's General
Management
System
Introduced



- Beginning in 1996 with the adoption of core business principles by County government.
- Moving to the Collaborative Model in 1998 with formation of the Health and Human Services Agency.
- Live Well San Diego as an initiative moved first the Health and Human Services Agency and then the County to the Integrative Model culminating in adoption of Live Well San Diego as the County's vision and focus for strategic alignment of its resources and recognition of 125 community partners that have adopted the Live Well San Diego vision to align Collective Impact efforts.

COUNTY of SAN DIEGO'S ANNUAL OPERATIONAL PLAN

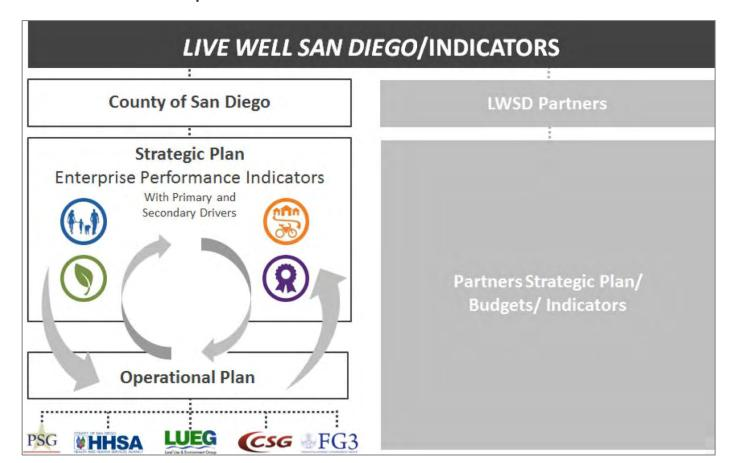




STRATEGIC ALIGNMENT



- 2015 Major Update to Strategic Plan
- 2016 Update Performance Measure Tables
- 2017 Develop Enterprise Performance Indicators (EPIs)
- 2018 Develop Outcome-Based Performance Measures



ENTERPRISE PERFORMANCE INDICATORS





Building Better Health (BBH)

- Life Expectancy
- · Healthy Independence



Living Safely (LS)

- · Crime Rate
- · Accidental Death Rate
- Household Disaster Preparedness
- TBD (at-risk children, youth and adults)



Sustainable Environments/ Thriving (SE/T)

- Transportation
- Access to Community Spaces
- Air Quality
- Open Space Preservation

- Housing Affordability
- Confidence in Goods and Services (Consumer Confidence)
- Volunteerism & Community Participation



Operational Excellence (OE)

- Customer Service
- Fiscal Stability as measured by the County's Credit Rating
- Employee Engagement

VERTICAL AND HORIZONTAL NETWORKS





SUSTAINABLE ENVIRONMENTS/ THRIVING (SE/T)

Audacious Vision (AV8)

San Diego is a vibrant region with planning, development, infrastructure and services that strengthen the local economy

Enterprise Performance Indicator (EPI)

Economic Wellbeing as measured by Housing Affordability – Percent of the population spending less than a third of household income on housing

Enterprise Wide Goal (EWG10)

Provide and promote services that increase well-being of our residents and consumer and business confidence

Department Performance Measure(s):

PSG – CSS

Income: Child Support helps ensure children and families are supported

HHSA - HCDS

New housing units built

LUEG - PDS

New housing units permits issued

LIVE WELL SAN DIEGO/INDICATORS

County of San Diego

Strategic Plan

SUSTAINABLE
BINNRONMENTS/
THRVING
(SE/T)

Enterprise
Performance
Indicators
with Primary and Secondary
Drivers

Operational Plan

WHHSA

LWSD Partners

Partners
Strategic Plan/
Budgets/
Indicators

RECOGNIZED PARTNERS

14 Cities - over 2.4 million Residents

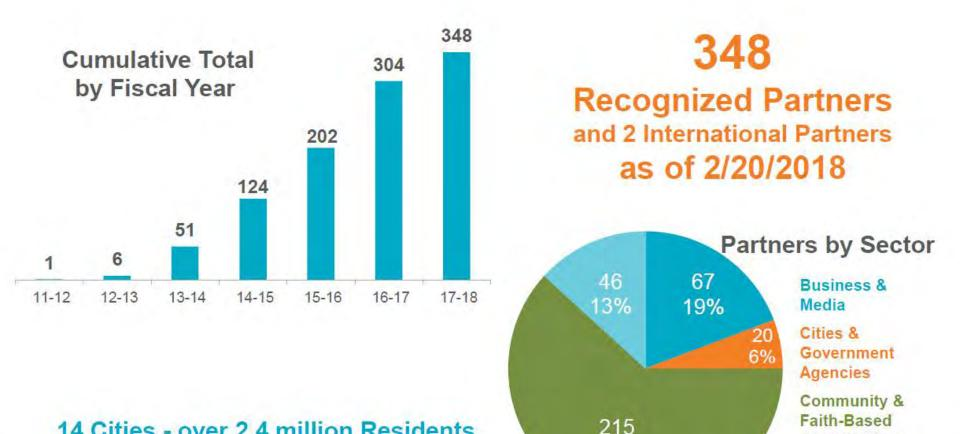
36 School Districts - over 454,300 Students



Organizations

Schools &

Education



62%

RECOGNIZED PARTNERS
































































































PARTNERSHIPS and ECOSYSTEMS EFFORTS ARE DYNAMIC



Government

Businesses
(Chambers/Diverse
Industries & Employers,
Food Retailers,
Information Technology,
and Professional Sports)

Military and Veterans



Health and Human Services Organizations

Community
Serving
Organizations and
Faith Based
Organizations

Service Groups and Foundations

Education

SUMMARY



- Comprehensive, cross-sector approach to wellness
- Person-Population centric across the entire lifespan
- Collective Impact/ enterprise-wide strategy
- Community led, 2-gen data driven
- Strengths based, results focused



LIVE WELL SAN DIEGO

San Diegans helping San Diegans Live Well

LESSONS LEARNED



Keep it simple – from messaging to measurement, "potent simplicity" is the rule

Keep it local – information, engagement, and action must occur at "sub-regional" level

Keep it real – data-driven, evidence-informed

Provide a common framework, but also flexibility -

"one-size-fits-all" rarely works; emphasize outcomes, not just process, when possible.

Share the glory – widely acknowledge contributions of all



LIVE WELL SAN DIEGO IN ACTION

Dale Fleming

Director Office of Strategy and Innovation







Building Better Health
Living Safely
Thriving

BUILDING BETTER HEALTH







Access to quality care



Increased physical activity



Healthy eating



Stop tobacco use

LIVING SAFELY



Approved October 2012



Residents are *protected* from crime and abuse



Neighborhoods are **safe** to live, work and play



Communities are *resilient* to disaster and emergencies

THRIVING



Approved October 2014



Built and Natural Environment

- Transportation
- Built Environment & Neighborhoods
- Natural Environment
- Housing



Enrichment

- Civic Life
- Community Activities



Prosperity, Economy & Education

- Workforce/Education
- Economic Development

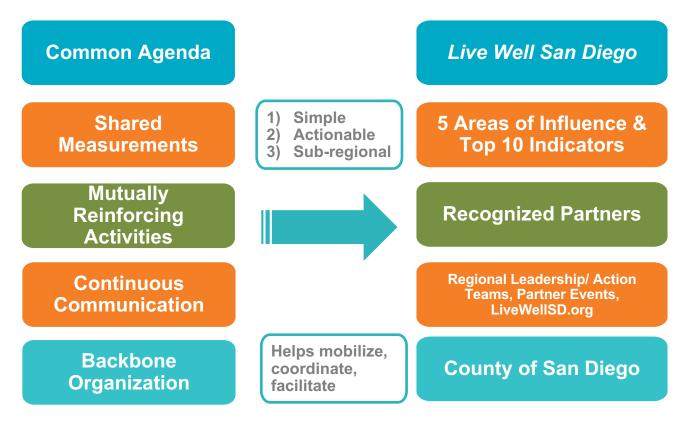
LIVE WELL SAN DIEGO





5 CONDITIONS OF COLLECTIVE IMPACT

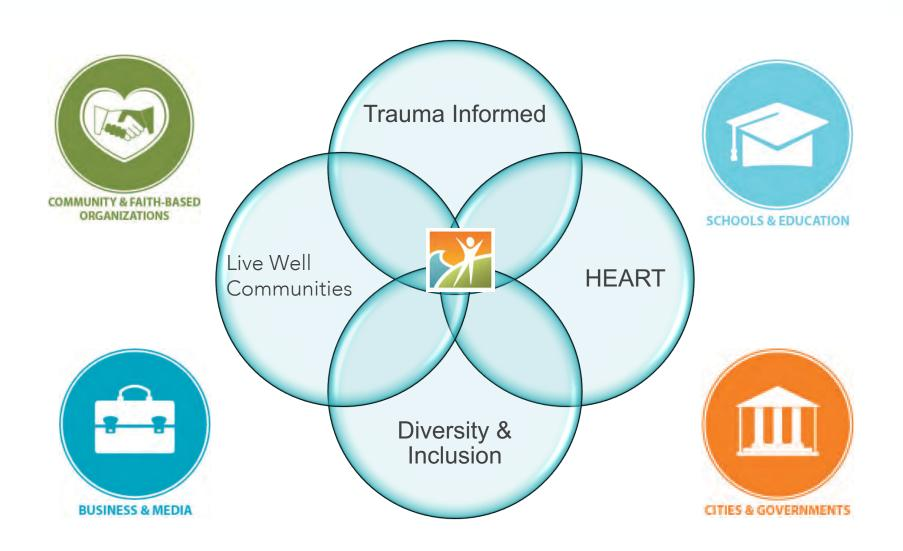




John Kania & Mark Kramer. Collective Impact. Stanford Social Innovation Review. Winter 2011.

INTEGRATION ACROSS INITIATIVES & SECTORS







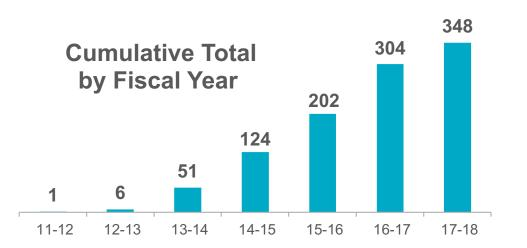
LIVE WELL SAN DIEGO PARTNERS

Fueling Cross-Sectoral Work



Recognized partners

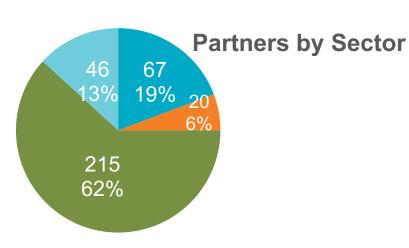




14 Cities - over 2.4 million Residents

36 School Districts - over 454,300 Students





BUSINESSES & MEDIA





















SCHOOLS & EDUCATION



TOOLS FOR SCHOOLS







Live Well San Diego: Partnering with Schools to Reduce Childhood Obesity and Improve Student Wellness













August 2017 Second Edition

Body Mass Index (BMI) Surveillance Kit

Developed by the Chula Vista Elementary School District



To support healthy, safe and thriving communities in San Diego County







Coast2CoastRx



SCHOOLS & EDUCATION







COMMUNITY & FAITH-BASED









COMMUNITY & FAITH-BASED









COMMUNITY & FAITH-BASED









CITIES & GOVERNMENT











Data and measurement

Focusing on Results



5 AREAS OF INFLUENCE



Areas of Influence		Definition	Top 10 Indicators
	HEALTH	Enjoying good health and expecting to live a full life	Life Expectancy Quality of Life
	KNOWLEDGE	Learning throughout the lifespan	Education
\$	STANDARD OF LIVING	Having enough resources for a quality life	Unemployment Rate Income - Housing
(nfin)	COMMUNITY	Living in a clean and safe neighborhood	Security Physical Environment Built Environment
	SOCIAL	Helping each other to live well	Vulnerable Populations Community Involvement

SHARED MEASUREMENT



Using the same measurement system to track progress

Actions We Take Collectively
Across Sectors

County & City Governments

Business

Community & Faith-Based Organizations

Schools

Law Enforcement & Courts

Active Military/Veterans

Other Local Jurisdictions

Results We Seek for Community Impact











HTTPS://DATA.LIVEWELLSD.ORG







ADVANCING THE LIVE WELL SAN DIEGO VISION



31-DAY CHALLENGE





The January Live Well San Diego 31-Day Resolutions Challenge is designed to help you try new things and accomplish simple tasks each day for a month. Participating in the challenge is a positive way to start the year and learn more about ways to live well every day. You can use this checklist to help you plan your month and keep up with each daily challenge.

1. Set A Resolution to Live Well Every Day 2. Start a Healthy Fitness Habit 3. Test Your Smoke Detector 4. Find Your Personal Theme Song 5. Take the Time to Watch the Sunset 6. Create an Emergency Contact List 7. Get Up-To-Date On Current Events 8. Eat a Vegetable Based Meal 9. Assess Your Workspace 10. Check Your Voter Registration Status

14. Reconnect with a Positive Childhood

12. Download a Service App

Memory

13. Plan a Device-Free Activity

15. Commit to a Day of Service 16. Set the Table for Mindful Eating

17. Schedule A Check-Up

- 21. Learn About Another Religion or Culture
- 22. Read the Nutrition Labels on Three Different Foods
- 23. Contact Your Local Elected Official
- 24. Take a 5-Minute Shower or Less
- 25. Promote a Stigma-Free San Diego County
- 26. Say Good Morning to the First Five People You See
- 11. Drink Only Water Throughout the Day 27. Take a Step Towards Emergency Preparedness
 - 28. Plant a Seed Today
 - 29. Check Your Blood Pressure
 - 30. Discuss End of Life Decisions with Your Loved Ones
 - 31. Set New Goals for the Coming Year



LOVE YOUR HEART





Search Q

HEALTHY, SAFE AND THRIVING COMMUNITIES IN SAN DIEGO COUNTY

ABOUT | NEWS & EVENTS PARTNERS | LIVE WELL EVERY DAY COMMUNITY | DATA & RESULTS CONTACT ADVANCE | ADVANCE | HOME | LOVEYOUR HEART

LOVE YOUR HEART

Love Your Heart is an annual event that took place on February 14, 2017, during which the County of San Diego and its partners provided free blood pressure screenings to the public at select sites throughout the San Diego region and Mexico. The goal of Love Your Heart is to activate residents to "know their numbers" and take charge of their own heart health.

Stay tuned for information on Love Your Heart 2018 coming soon!

Love Your Heart is a program under the $\mathit{Live Well San Diego}$ vision. To learn more about $\mathit{Live Well San Diego}$, click on the page tabs above.

Map of 2017 Screening Sites



JOIN THE CONVERSATION WITH #LOVEYOURHEART



Love Your Heart 2016 Results

2017 Report Coming Soon!

2017 Data Report Slides 2017 Partner List Ama tu Corazón en Español





Love Your Heart 2015 Results

Love Your Heart

















Low your heart! Pee blood pressure screening inday at the Pacific Seach thequard tower. Counting at the County of 50 Health & Human Senton Apency Rowercathwall Active Amelity.







ALE-PEX

Information Department Continues To Debuts

Information Department Continues To Debuts

Information The Information To Debuts

Information The Information To Debuts

Informat





LIVE WELL SAN DIEGO 5K





In Partnership with San Diego Blood Bank

We have a date for the 2018 Live Well San Diego 5K! Join us on July 29, 2018 at the County of San Diego Waterfront Park for this annual event.



Photo by Saradpon Photography

SUNDAY, JULY 29, 2018. WATERFRONT PARK

2017 Race Result

2017 Event Photos

The Live Well San Diego 5K is an annual event that brings thousands of San Diegans together for a run/walk and an interactive, family-friendly Discovery Expo in support of a healthy, safe and thriving San Diego County. In partnership with the San Diego Blood Bank, this year's event is an opportunity for participants to be physically active, enjoy quality time with their neighbors and community members and connect with dozens of participating partners sharing information and

Participants interested in the 2018 race can email the San Diego Blood Bank.

2017 Race Info Below

REGISTER NOW

Event Info

/olunteer

rolanicci

BOOK BEING

Donate C. Language

-

Facebook Page



LIVE WELL ADVANCE



	Session 1 1:45pm – 2:45pm	Session 2 3:00pm – 4:00pm
Strong Families, Thriving Communities Track	Developing and Supporting Resource Families	Supporting Foster Youth Through Mentorship
Food Systems Track	Addressing Food Insecurity at Every Age	Addressing Food Insecurity at Every Age
Developing a Dynamic Community for the 21st Century Track	A Plan for Communities to Live Well Throughout the Lifespan	Exploring the Economic Case for Live Well Communities
Volunteer Track	Up Your Attraction = Getting the Right Volunteers	Prepping Your Team to Keep Volunteers Engaged
Workforce of the Future: Opportunity Youth Track	Understanding the Story, Flipping the Script	Understanding the Story, Flipping the Script
Resident Leadership Academy Track	Realizing Healthy, Safe and Thriving Communities Through Leadership Development	Resident Leadership Academy Networking

4:10pm-5:00pm

Keynote Presenter: Nick Hardwick

Sponsored by The San Diego Foundation





LIVE WELL COMMUNITIES



Address inequities, disparities and disproportionality by focusing on key interventions that will:



- Strengthen services
- Serve for results



STRONG FAMILIES, THRIVING COMMUNITIES







Diego County's Health and Human Services Agency to focus on children and

families.

THANK YOU!



